

KEY FEATURES



Excellent cells efficiency

5 busbar solar cell adopts new technology to improve the efficiency of modules , offers a better aesthetic appearance, making it perfect for rooftop installation.



Anti PID

Ensured PID resistance through the quality control of cell manufacturing process and raw materials.



TIER 1

Global, Tier 1 bankable brand, with independently certified advanced automated manufacturing.



Better Weak Illumination Response

More power output in weak light condition, such as haze, cloudy, and early morning.



Adapt To Harsh Outdoor Environment

Resistant to harsh environments such as salt, ammonia, sand, high temperature and high humidity environment.



Excellent Quality Managerment System


Warranted reliability and stringent quality assurances well beyond certified requirements.

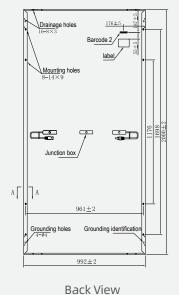
ZXP6-HLD144 Series | Znshinesolar 5BB HALF-CELL Double Glass Polycrystalline PV Module



DIMENSIONS OF PV MODULE(mm)

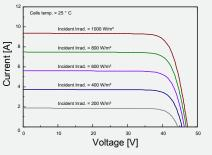
 $30\pm$



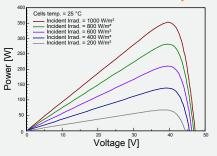


B-B 12:1

I-V CURVES OF PV MODULE(350W)



P-V CURVES OF PV MODULE(350W)



Front View

*Remark: customized frame color and cable length available upon request

ELECTRICAL CHARACTERISTICS | STC*

Nominal Power Watt Pmax(W)* 330 335 340 345 350 355 360 37.70 37.90 38.10 38.50 38.70 38.90 Maximum Power Voltage Vmp(V) 38.30 Maximum Power Current Imp(A) 8.76 8.84 8.93 9.01 9.10 9.18 9.26 46.40 46.60 46.80 47.00 47.20 47.40 47.60 Open Circuit Voltage Voc(V) Short Circuit Current Isc(A) 9.10 9.16 9 2 2 9 28 9.37 9.45 9.53 17.14 17.39 17.64 17.89 18.15 16.63 16 89

Module Efficiency (%) Junction box

*The data above is for reference only and the actual data is in accordance with the pratical testing *STC (Standard Test Condition): Irradiance 1000W/m², Module Temperature 25±2°C, AM 1.5 *Measuring uncertainity: ±3%, all the electrical characteristics such as Power, Im, Vm and FF are within ±3% tolerance.

ELECTRICAL CHARACTERISTICS | NMOT

Maximum Power Pmax(Wp)	244.60	248.30	252.60	256.40	260.30	264.00	267.70
Maximum Power Voltage Vmpp(V)	35.30	35.50	35.80	36.10	36.30	36.50	36.70
Maximum Power Current Impp(A)	6.93	6.99	7.05	7.10	7.17	7.23	7.30
Open Circuit Voltage Voc(V)	42.80	43.00	43.20	43.40	43.50	43.70	43.90
Short Circuit Current Isc(A)	7.37	7.42	7.46	7.51	7.59	7.65	7.72
*NMOT: Irradiance 800W/m ² Ambient Temperature 20°C AM 1.5 Wind Speed 1m/s							

4 mm ² ,350 mm (With Connectors)					
MC4-compatible					
C					
Pa					

2.0 mm+2.0mm, High Transmission, AR Coated Heat Strengthened Glass

Up to 2400 Pa Rear Side Maximum Static Loading

*Remark:Do not connect Fuse in Combiner Box with two or more strings in parallel connection *Remark:Electrical data in this cataloo do not refer to a single module and they are not part of the offer.

They only serve for comparison among different module types.

*Caution:Please be kindly advised that PV modules should be handled and installed by qualified people who have professional skills and please carefully read the safety and installation instructions before using our PV modules.

PACKAGING CONFIGURATION*

Piece/Box	36
Piece/Container(40'HQ)	836
*Customized packaging is available upon request.	

🖗 Add : 1#, Zhixi Industrial Zone , JintanJiangsu 213251 , P.R. China 🛛 📐 Tel: +86 519 6822 0233 🛛 🖂 E-mail: info@znshinesolar.com

Note: Specifications included in this datasheet are subject to change without notice.ZNSHINE reserves the right of final interpretation © ZNSHINE SOLAR 2022 | Version: ZXP6-HLD144 2208.E No special undertaking or warranty for the suitability of special purpose or being installed in extraordinary surroundings is granted unless as otherwise specifically committed by manufacturer in contract document

MECHANICAL DATA

Poly

144 (6×24)

24±1 kg

IP 68, 3 diodes

2000×992×30 mm (With Frame)

Solar cells

Weight

Glass

Cells orientation

Module dimension